Properties of *Populus* genus veneers thermally modified by two modification methods: wood treatment technology and vacuumthermal treatment

A. Meija^{1,*}, I. Irbe², A. Morozovs¹ and U. Spulle¹

¹Latvia University of Life Sciences and Technologies, Forest Faculty, Department of Wood Processing, Liela street 2, LV3001 Jelgava, Latvia ²Latvia State Institute of Wood Chemistry, Laboratory of Wood Biodegradation and

Protection, Dzerbenes street 27, LV1006 Riga, Latvia

*Correspondence: meija.anete@gmail.com

Abstract. Due to environmental concerns the use of wood materials is becoming more extensive and is causing wood supply shortage, therefore the use of Populus genus wood species with a short rotation period is vital. Populus genus species wood has several shortcomings - it is not durable, has low density and is hygroscopic. Thermal modification is a technology that can be used to improve the situation. In this study aspen (Populus tremula L.) was thermally treated using the Wood Treatment Technology (WTT) device for 50 min at 160 °C (50-160 WTT) and poplar (Populus x canadensis Moench) was vacuum-treated (VT) 120 min at 204 °C (120-204 VT), 120 min/214 °C (120-214 VT), 180 min 217 °C (180-217 VT) and 30 min 218 °C (30-218 VT). Mass loss (ML), colour change, density, tensile strength along the fibres, moisture exclusion efficiency and weight loss (WL) after brown rot fungus Coniophora puteana were determined and also light microscopy images were taken. Aspen veneers showed a ML of 5.3% between 120-214 VT (6.2%) and 30-218 VT (4.6%) treatment that coincided with the same mass loss in aspen boards cited in the literature. The highest ML was 8.7% calculated from 180-217 VT, while the lowest ML was 2.9% computed from 120-204 VT. The total colour change ΔE was 44, where lightness parameter L provided the greatest impact that was reduced twice after modification. Tensile strength reduced by 47% in the WTT process and had ~29% reduction in the VT process. The WL after fungus C. puteana was 33% at 50-160 WTT. After VT treatment, WL was 0-2.4%. 120-214 VT and 180-217 VT poplar veneers were the most suitable for plywood production.

Key words: aspen, poplar, thermal modification, decay resistance.

INTRODUCTION

Due to the constantly growing eco-awareness around the world, wood products are increasingly being utilized in indoor and outdoor applications (Li et al., 2017). One way of reducing the emission of carbon dioxide is to use a larger portion of wood products and to increase the lifetime of these products so that carbon is stored over a longer period (Sandberg et al., 2013). Climate change should be considered, since it has strong negative effects on boreal timber supply (Brecka et al., 2018).

Plywood is an engineered wood material, which is widely used. Its production reached 107.4 million cubic meters in 2017 (Raute, 2017) and has a growing tendency to be used for different purposes. Traditionally plywood in Latvia is made from birch wood (Meija-Feldmane et al., 2020), but, due to climate changes, population growth and urbanization and infrastructure development, the potential area for forests might decrease that causes risk of a potential birch wood supply shortage. Therefore, it is crucial to investigate other species suitable for plywood production. Poplar tree species, including all their wide varieties, are largely cultivated in the world as a fast-growing energy crop (Todaro et al., 2017) and it may open the opportunities for the forest industry to widen Populus spp wood usage (Brecka et al., 2018). Aspen (Populus tremula L.) is usually the raw material of choice for the production of matches and interior materials (Biziks et al., 2015) in Latvia and it covers 3% from the species growing in Latvia's forests (Mezataksacija, 2016). It is timber with the highest potential from the point of view of the national economy in Latvia (Iejavs et al., 2018). Poplar (*Populus* × euramericana) is a fast-growing species with a short rotation period of 10 to 20 years and it is commonly used in veneer and plywood production, as a cellulose material, for lumber production, as biofuel, and in the production of packaging material (Lovrić et al., 2014) and therefore it has been extensively investigated (Aydin et al., 2006; Bulcke et al., 2012; Denes & Lang, 2013).

The material that is used for plywood production, as well as the adhesives used and manufacturing technology strongly affect the end-product quality (Tymyk et al., 2013). Poplar plywood tends to warp greatly with the absorption of moisture. This is one of the problems presented by such plywood that may be caused by its high hygroscopicity (Murata et al., 2013). Generally, shrinkage and swelling create the biggest problems in manufacturing of wood construction and carpentry elements (Spulle et al., 2018).

One of the environmentally friendly methods to improve the dimensional stability and biodurability of wood is its thermal modification (Zanuttini et al., 2019). Heat treatment process changes the composition of wood (Hyttinen et al., 2010). Chemical composition alterations are result of dehydration, hydrolysis, oxidation, decarboxylation and transglycosylation, and the wood becomes less hygroscopic (Kocaefe et al., 2008). In 2007, Jones predicted that in 5 years there would be thermally modified veneer supply in the market. Thermal wood treatment is the most commercialized and the most investigated method for modifying wood composition (Willems et al., 2013). Thermally modified veneers can also be used for decorative purposes indoors as a laminated layer for board materials (Wang et al., 2018).

Although poplar veneers had been previously investigated, there was no direct comparison between Wood Thermal Technology (WTT) and vacuum-thermo (VT) processes. According to Hill (2006) WTT is a closed and wet process, while VT is an open and dry process. WTT process operate at 140–160 °C, 7 bar pressure, while VT modifies wood at reduced pressure and higher temperatures (0. 25 bar, 204–218 °C).

In this paper, the properties of two *Populus* genus veneers treated with two treatment technologies, the VT modification and the WTT were compared to choose the most suitable for plywood production.

MATERIALS AND METHODS

Samples

The experiments were conducted with rotary-cut veneers from aspen (*Populus tremula* L.) and poplar (*Populus x canadensis* Moench) with moisture content of 7.5–8.1%. The samples were obtained directly from the production unit - peeling and wet veneer sorting line after drying and dry veneer sorting process, without visual wood defects with regular annual rings not wider than 2 mm.

Thermal modification

Thermal modification of $290 \times 290 \times 1.5$ mm aspen veneers was conducted using Wood Treatment Technology under the previously determined optimal regime of 50 min/160 °C (50-160 WTT) 5–9 bar pressure in water vapour environments in packs of 10 sheets per each. The process applied was described in detail previously by Grīniņš (Grinins et al., 2016).

Rotary-cut $600 \times 600 \times 1.5$ mm poplar veneers were treated at four experimental regimes: 120 min/204 °C (120-204 VT), 120 min/214 °C (120-214 VT), 180 min/217 °C (180-217 VT), 30 min/218 °C (30-218 VT) in VT process under 250 mbar pressure in dry environment, which was described in more detail by (Sandak et al., 2015) although this process was modified – veneers were treated under convective heat regime, between aluminium plates in packs of 3 to 12 pieces per pack, which was similar to the processes used in manufacturing.

Laboratory Characterisation

Mass loss (ML)

ML was determined by weighing each sample before and after the treatment and it was calculated according to Hill (2006).

Colour

A MicroFlash 200D portable spectrophotometer (DataColor Int, Lawrenceville,

USA), suitable for direct determination of the CIE L*a*b* colour coordinates according to ISO 11664–4 (2008) was used for the measurement over an 18 mm diameter spot with a standard light source D65 and an observer angle of 10°. Colour was also measured with minolta CM-2500d spectrometer with D65 light source and d/8 measuring geometry and 10° standard observer. Each sample was measured 3 times at the same spot before and after the modification (30 samples per regime in total). The total colour change Δ Eab was the difference between the colour before and after the modification, it was calculated according to the suggestions of Technical report of the Calorimetry (International Commission on Illumination, 2004).

Tensile strength

Tensile strength was determined according to the standard GOST 20800-75 (GOST, 1976). After the thermal treatment, 20 random samples were cut both from treated and untreated veneers. The size of these samples was $20 \times 200 \times 1.5$ mm. To avoid sample slipping out of the clamps, plywood pieces with the dimensions of

 $20 \times 50 \times 4.5$ mm were glued on both sides of the veneers and both ends of samples, using a one component polyurethane glue. Afterwards, the samples were conditioned at 20 ± 3 °C and at a relative humidity of $65 \pm 5\%$. A tensile strength test was performed with the INSTRON 5500 device with a constant speed (~1mm min⁻¹) to obtain a rupture of the samples in 60 ± 30 s.

Density

Density was measured by weighing the 30 samples of each treatment and measuring their dimensions. Calculation of density was done according to the standard ISO 13061-2 (ISO, 2014). To analyse the results standard deviation and coefficient of variation were calculated.

Moisture exclusion efficiency (MEE)

Twenty samples were weighed after each environment condition and afterwards an oven-dry mass was calculated according to the standard ISO 13061-1 (ISO, 2014).

Then samples were equilibrated in chambers at 20 °C with RH 30%, 65% and 85% and mass changes were measured. The MEE of samples equilibrated at each condition was estimated according to Hill (2006). The equilibrium moisture content was the MC that was constant at the corresponding relative humidity and temperature of the surrounding environment.

The MEE of samples equilibrated at each condition was estimated by Eq. 1:

$$MEE = \frac{EMC_{NT} - EMC_{HT}}{EMC_{NT}}$$
(1)

where EMC_{NT} (%) is the EMC of untreated reference samples and EMC_{HT} (%) is the EMC of treated samples.

Decay resistance

Decay resistance was determined according to modified European Prestandard ENV 12038 (2002) using brown rot fungus *Coniophora puteana* BAM Ebw 15. The fungus was cultivated on a medium which contained 5% malt extract concentrate and 2% Fluka agar. Six samples with the dimensions of $50 \times 25 \times 1.5$ mm were aseptically placed on 3 mm steel supports in Petri dishes on fungal mycelium and incubated at 22 ± 2 °C and $70 \pm 5\%$ RH for 6 weeks. After cultivation, the samples were removed from the culture vessels, brushed free of mycelium and oven-dried at 103 ± 2 °C. The weight loss (WL) of the samples expressed as a percentage was the measure for the extent of fungal degradation.

Statistics

To find out whether a statistically significant difference exists between two groups of data, an unpaired two-tailed t-test with a confidence level of 0.05 was used.

The correlation was the measure of how two or more variables were related to one another. To estimate that, the CORREL function in MS EXCEL was used, where the correlation coefficient r was used to determine the relationship between the two properties.

Mass loss (ML)

ML is a property that allows one to compare different processes that had different temperatures, different treatment times and treatment environments. Heat treatment of

wood in the WTT and VT processes differs in water vapours content in the reaction environment, and with hydrolysis reactions prevalence in the first one. Fig. 1 shows that aspen veneers treated in the 50-160 WTT had a ML 5.3% between 120-214 VT and 30-218 VT treatment that coincided with 5% mass loss for aspen boards 60 min 160 °C WTT process (Biziks et al., 2015). The highest ML 8.7% was observed in 180-217 VT with the longest treatment time that was close to ML 9%, obtained in VT process 120–210 °C treated poplar plywood (Zanuttini et al., 2019).

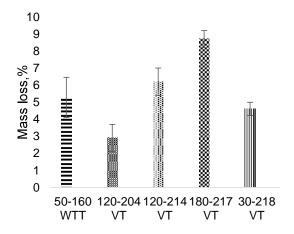


Figure 1. The ML after different thermal treatments of veneer samples.

Colour

The colour of the material is a result of selective light absorbance by the conjugated double bond chemical systems with chromophore groups, which are present in lignin and also in certain sort of extractives in natural wood (Nemeth et al., 2016). Structural change of lignin during thermal modification is mainly responsible for colour change (Kim et al., 2014). Lightness parameter L* was the one that changed the most during thermal modification as showed in Table 1.

	L	a	b	ΔE
Untreated aspen	87.6 ± 1.6	1.4 ± 0.4	19.2 ± 1.0	Х
Untreated poplar	89.5 ± 2.5	0.8 ± 1.4	18.4 ± 1.2	Х
50-160 WTT	46.6 ± 2.2	13.7 ± 0.6	27.4 ± 1.8	43.5 ± 12.9
120-204 VT	52.9 ± 1.2	11.4 ± 0.2	26.8 ± 0.7	39.0 ± 11.1
120-214 VT	43.2 ± 1.5	11.0 ± 0.2	21.8 ± 0.9	47.5 ± 8.5
180-217 VT	40.4 ± 1.2	10.1 ± 0.2	25.8 ± 1.0	50.0 ± 9.2
30-218 VT	44.4 ± 1.7	11.3 ± 0.3	22.9 ± 1.1	46.6 ± 8.4

Table 1. Colour of untreated and thermally modified veneers.

Zanuttini et al. (2019) states that lightness parameter L is 85 ± 2 for untreated poplar and 41 ± 1.4 for thermally treated aspen samples, which coincides with the findings in this research. Lightness parameter L has close correlation with mass loss (r = 0.90).

Total colour change ΔE values showed that thermally modified veneer colours are considered as different colours (Allegretti et al., 2009), which could be an advantage for customers who prefer a tropical-like appearance of wood.

Density

Density changes during the thermal modification of *Populus deltoides* were reported by (Mirzaei et al., 2017), implying density increase with an increase in temperature. The results of the present study show that density after thermal modification

was not affected in both species (Table 2) which agreed with Chaouch et al.(2010a) that species of lower density presented better stability to thermo-degradation than species with higher density.

Density of untreated aspen was $442 \pm 58 \text{ kg m}^{-3}$ which was slightly lower than 524 kg m⁻³ (Biziks et al., 2015), but it coincided with Li et al. (2017) 400 kg m⁻³ *Populus* spp. Density of untreated poplar was $300 \pm 29 \text{ kg m}^{-3}$,

Table 2. Density of untreated and thermally treated veneers

	Density	stdev
Untreated aspen	442	58
50-160 WTT	420	54
Untreated poplar	300	29
120-204 VT	295	25
120-214 VT	289	35
180-217 VT	312	35
30-218 VT	309	18

which was less than *Populus nigra* (Chaouch et al., 2010b) 437 kg m⁻³ and poplar (Willems et al., 2013) 437 kg m⁻³. Minor differences were expected, hence density depends not only on the species but also on growth conditions.

Tensile strength

The tensile strength (Fig. 2) along the fibres for unmodified aspen of 65 MPa was slightly higher than 60 MPa, reported in the literature (Volinsky, 2009). Aspen veneers, treated in the WTT process reduced tensile strength from 65 to 35 MPa, which was statistically significant ($p = 2.81 \cdot 10^{-7}$). After modification in the VT process, the tensile strength of poplar veneers reduced from 45 to ~34 MPa. The difference between tensile strength of untreated and VT treated poplar veneers was statistically significant $p = 2.24 \cdot 10^{-5}$ (120-204 VT), $p = 2.19 \cdot 10^{-5}$ (120-214 VT), p = 0.003 (180-317 VT), p = 0.006 (30-218 VT) and it was insignificant (p = 0.01-0.02) difference compared to the other VT regimes. Although the remaining tensile strength was comparable in MPa, the strength decrease was considerably higher (47%) in WTT process than (29%) the decrease in VT process.

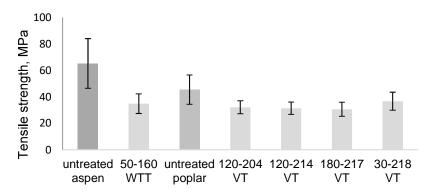


Figure 2. The tensile strength of veneer samples.

Comparing the density and tensile strength changes after modification, the major difference in 50-160 WTT process could be observed. Both properties showed an average correlation (r = 0.64).

Moisture exclusion efficiency (MEE)

Moisture is a critical parameter for nearly all properties of wood, and one of the ways to provide better dimensional stability and decay resistance is wood thermal treatment (Thybring et al., 2018). MEE results are shown in Table 3, which very well correlate with ML (n = 0.05) at PLL 20%

correlate with ML (r = 0.95) at RH 30% and RH 65%, at RH 80% it is slightly lower (r = 0.71). Hemicelluloses are the major contributors to the hygroscopicity of the plant fibres. Removal of hemicelluloses decreases hygroscopicity (Kocaefe et al., 2008), although Willems et al. (2013) stated that hemicelluloses were not removed, but dehydrated to furans leading to the subsequent formation of carbonaceous

Table 3. Moisture exclusion efficiency afterthermal modification in different relativehumidity (RH) environments

	MEE RH	MEE RH	MEE RH
	30%	65%	80%
50-160 WTT	-38.9%	-39.4%	-40.4%
120-204 VT	-37.5%	-32.9%	-23.0%
120-214 VT	-43.2%	-42.1%	-31.4%
180-217 VT	-46.6%	-44.1%	-38.4%
30-218 VT	-39.9%	-38.2%	-31.1%

condensation products within the wood structure. The more intense the treatment regime, the less hygroscopic the obtained material. Li et al. (2017) and Mirzaei et al. (2017) stated that the hygroscopicity of poplar wood decreased with increasing temperature in the heat treatment process. Thybring et al. (2018) implied that MEE above 40% was a threshold for decay resistance, 50-160 WTT regime was an exception, although MEE RH80% was 40.4%, WL after fungus *Coniophora puteana* was 33% (Fig. 3).

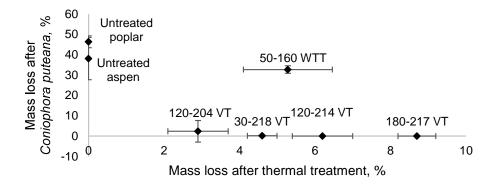


Figure 3. The WL after fungus C. puteana and its correlation with the ML after thermal treatment.

Decay resistance

86% of wood construction damage in Latvia is caused by brown rot (Irbe, 2008). Decay resistance and ML correlation can be seen in Fig. 3. WL caused by brown rot fungus *Coniophora puteana* for untreated aspen samples was $46 \pm 3\%$, 50-160 WTT treatment decreased WL till $33 \pm 2\%$. According to Janberga et al. (2013) 60 min 160 WTT aspen boards showed WL $7 \pm 4\%$ while WL for untreated aspen was $50 \pm 3\%$. Veneer samples had a higher surface to volume ratio that could affect the WL by brown rot fungus.

The WL for untreated poplar was $38 \pm 10\%$, which was close to 24% of *Populus nigra* (Chaouch et al., 2013). After the VT treatment, mass loss was 0–2.4%, which was an insignificant decrease. Poplar veneers showed significantly better decay resistance compared to commonly used silver birch veneers treated under the same regime (Meija-Feldmane et al., 2020.).

The only regime that differs is 50-160 WTT where the relatively high ML of 5.3% after modification resulted in 33% WL after brown rot fungi. Poplar (*Populus* spp) plywood glued with urea-melamine-formaldehyde adhesive treated for 120 min at 210 °C WL after *Coniophora puteana* is 0.1% (Zanuttini et al., 2019) which was comparable with 0.0% 120-214 VT regime.

CONCLUSIONS

VT treated poplar veneers show better properties, compared to the WTT process treated aspen due to the less severe conditions during the treatment.

All the veneers can be used for decorative purposes (as outer lamination layers) as they become significantly darker during the thermal modification.

Aspen treated in 50-160 WTT is not suitable for plywood production as it has no relevant improvement regarding decay resistance against *Coniophora puteana*, but it has tensile strength reduction by 47%.

120-214 VT and 180-217 VT poplar veneers were the most suitable for plywood production due to the achieved WL 0% after degradation by brown rot fungus *Coniophora puteana* and 32% tensile strength loss along the fibre.

To have a better comparison between both treatment technologies, the same species of veneers should be used.

ACKNOWLEDGEMENTS. The research was carried out within the project P5 'Plywood with improved durability' co-financed by Implementation of Research Programme at Latvia University of Life Sciences and Technologies.

Special gratitude to Ottaviano Allegreti and Ignazia Cuccui from Bioeconomy Institute CNR-IBE for vacuum-thermo modification of poplar veneers and EMC measurements.

REFERENCES

- Allegretti, O., Travan, L. & Cividini, R. 2009. Drying Techniques to obtain White Beech. Bled. Proceedings of the COST E53 Meeting: Quality control for wood and wood products. EDG Drying Seminar: improvement of wood drying quality by conventional and advanced drying techniques 2009, Bled, Slovenia, pp.7–512.
- Aydin, I., Colakoglu, G., Colak, S. & Demirkir, C. 2006. Effects of moisture content on formaldehyde emission and mechanical properties of plywood. *Building and environment* 41, 1311–1316.
- Biziks, V., Andersons, B., Sansonetti, E., Andersone, I., Militz, H. & Grinins, J. 2015. One-stage thermo-hydro treatment (THT) of hardwoods: an analysis of form stability after five soaking-drying cycles. *Holzforschung* 69(5), 563–571.
- Brecka, A.F.J., Shahi, C. & Chen, H.Y.H. 2018. Climate change impacts on boreal forest timber supply. *Forest Policy and Econimics* 92, 11–21.

- Bulcke, J., Windt, I.D., Defoirdt, N. & Acker, J.V. 2012. Plywood under the scanner: linking moisture dynamics and 3D structure. In *The 43rd international research group on wood protection:* Kuala Lumpur, Malaysia, pp. 1–12.
- Chaouch, M., Dumarçay, S., Pétrissans, A., Pétrissans, M. & Gérardin, P. 2013. Effect of heat treatment intensity on some conferred properties of different European softwood and hardwood species. *Wood Science and Technology* **47**(4), 663–673.
- Chaouch, M., Petrissans, M., Petrissans, A. & Gerardin, P. 2010a. Prediction of Decay Resistance of Different Softwood and Hardwood Species after Heat Treatment Based on Analysis of Wood Elemental Composition. In *The fifth European conference on wood modification : ECWM5*, Riga, Latvia, pp. 135–141.
- Chaouch, M., Pétrissans, M., Pétrissans, A. & Gérardin, P. 2010b. Use of wood elemental composition to predict heat treatment intensity and decay resistance of different softwood and hardwood species. *Polymer Degradation and Stability* **95**(12), 2255–2259.
- Denes, L. & Lang, E. M. 2013. Journal of Photochemistry and Photobiology B: Biology Photodegradation of heat treated hardwood veneers. *Journal of Photochemistry & Photobiology*, B: Biology 118, 9–15.
- ENV 12038. Durability of wood and wood-based products –Wood-based panels –Method of test for determining the resistance against wood-destroying basidiomycetes. 2000.
- GOST 20800-75. 1976. Rotary cut veneer. Test methods, (in Russian).
- Grinins, J., Andersons, B., Irbe, I., Andersone, I., Meija-Feldmane, A., Janberga, A., Pavlovics, G. & Sansonetti, E. 2016. Thermo-hydro treated (THT) birch veneers for producing plywood with improved properties. *Holzforschung* **70**(8), 739–746.
- Hill, C. 2006. *Wood modification: chemical, thermal and other processes*. John Wiley & Sons, Ltd, 249 pp.
- Hyttinen, M., Masalin-Weijo, M., Kalliokokski, P. & Pasanen, P. 2010. Comparison of VOC emissions between air-dried and heat-treated Norway spruce (*Picea abies*), Scots pine (*Pinus sylvestris*) and European aspen (*Populus tremula*) wood. Atmospheric environment 44(38), 5028–5033.
- Iejavs, J., Spulle, U., Jakovlevs, V., Buksans, E. & Zelmenis, A. 2018. Effect of environmental temperature on bending strenght of the finger jointed aspen lumber. *Agronomy Research* 16(4), 1677–1685.
- International Commission on Illumination. 2004. Technical report Calorimetry, International Comission in Illumination, 72 pp.
- ISO 13061-1:2014. 2014. International Organization for Standardiazation. Physical and mechanical properties of wood 4 Test methods for small clear wood specimens Part 1: Determination of moisture content for physical and mechanical tests.
- ISO 13061-2:2014. 204. International Organization for Standardization. Physical and mechanical properties of wood 4 Test methods for small clear wood specimens Part 2: Determination of density for physical and mechanical tests.
- Irbe, I. 2008. *Wood Brown-Rot: Basidiomycetes and their Destructive Action on Lignocellulose*. Doctoral thesis. University of Latvia, 119 pp. (in Latvian).
- Janberga, A., Irbe, I., Biziks, V., Kurnosova, N., Asatiani, M. D., Andersons, B. & Andersone, I. 2013. Biodegradation of treated softwood and hardwood species by brown rot fungi. *Environmental and Experimental Biology* 11, 17–22.
- Jones, D. 2007. Wood modification in the composites industry its present and medium-term viability. In *Proceedings of the International Panel Products Symposium* Cardiff, Wales, UK, pp. 3–10.
- Kim, J.Y., Hwang, H., Oh, S., Kim, Y.S., Kim, U.J. & Choi, J.W. 2014. Investigation of structural modification and thermal characteristics of lignin after heat treatment. *International Journal of Biological Macromolecules* 66, 57–65.
- Kocaefe, D., Poncsak, S. & Boluk, Y. 2008. Effect of thermal treatment on the chemical composition and mechanical properties of birch and aspen. *BioResources* **3**(2), 517–537.

- Li, T., Cheng, D., Avramidis, S., Walinder, M.E. & Zhou, D. 2017. Response of hygroscopicity to heat treatment and its relation to durability of thermally modified wood. *Construction* and Building Materials 144, 671–676.
- Lovrić, A., Zdravković, V. & Furtula, M. 2014. Influence of thermal modification on colour of poplar (*populus* × *euramericana*) rotary cut veneer. *Wood Research* **59**(2), 661–670.
- Mezataksacija. 2016. http://www.mezataksacija.lv/koki/apse/. Accessed 28.11.2019 (In Latvian)
- Meija-Feldmane, A., Cuccui, I., Irbe, I., Morozovs, A. & Spulle, U. 2020. Properties of Wood Treatment Technology and Thermo-Vacuum process treated birch (Betula pendula Roth.) veneers. *BioResources* 15(2), 4150–4164.
- Mirzaei, G., Mohebby, B. & Ebrahimi, G. 2017. Glulam beam made from hydrothermally treated poplar wood with reduced moisture induced stresses. *Construction and Building Materials* 135, 386–393.
- Murata, K., Watanabe, Y. & Nakano, T. 2013. Effect of Thermal Treatment of Veneer on Formaldehyde Emission of Poplar Plywood. *Materials* **6**, 410–420.
- Nemeth, R., Tolvaj, L., Bak, M. & Alpar, T. 2016. Colour stability of oil-heat treated black locust and poplar wood during short-term UV radiation. *Journal of Photochemistry and Photobiology* 329, 287–292.
- Raute. 2017. Plywood production and consumption. https://www.raute.com/documents/10157/880369/Plywood+production+and+consumptio n_20171031+update.pdf. Accessed 20.11.2019.
- Sandak, A., Sandak, J., Cuccui, I., Allegretti, O., Zanuttini, R., Negro, F., Cremonini, C., Rosso, L. & Castro, G. 2015. Thermal modification of poplar veneers in vacuum conditions. *In 8th European Conference of Wood Modification*, Helsinki, Finland, pp. 1–7.
- Sandberg, D., Navi, P. & Haller, P. 2013. Thermo-hydro and thermo-hydro-mechanical wood processing: An opportunity for future environmentally friendly wood products. *Wood Material Science and Engineering* 8(1), 64–88.
- Spulle, U., Buksans, E., Iejavs, J. & Rozins, R. 2018. Swelling pressure and form stability of cellular wood material. Agronomy Research 16(1), 263–275.
- Thybring, E.E., Kymäläinen, M. & Rautkari, L. 2018. Moisture in modified wood and its relevance for fungal decay. *iForest* **11**(3), 418.
- Todaro, L., Russo, D., Cetera, P. & Milella, L. 2017. Effects of thermo-vacuum treatment on secondary metabolite content and antioxidant activity of poplar (*Populus nigra* L.) wood extracts. *Industrial Crops and Products* **109**, 384–390.
- Tymyk, D., Bekhta, P. & Sedliacik, J.A.N. 2013. The effect of chemical modification of wood veneer surfaces on their bondability. **273**(81), 269–273.
- Volinsky, V.N. 2009. *Tehnologia kleyennih materialov*. Profvi, Sankt-Peterburg, 392 pp. (in Russian).
- Wang, J., Wang, X., Zhan, T., Zhang, Y., Lv, C. & He, Q. 2018. Preparation of hydro-thermal surface-densified plywood inspired by the stiffness difference in 'sandwich structure' of wood. *Construction and Building Materials* 177, 83–90.
- Willems, W., Gérardin, P. & Militz, H. 2013. The average carbon oxidation state of thermally modified wood as a marker for its decay resistance against Basidiomycetes. *Polymer Degradation and Stability* 98(11), 2140–2145.
- Zanuttini, R., Castro, G., Cremonini, C., Negro, F. & Palanti, S. 2019. Thermo-vacuum treatment of poplar (*Populus* spp.) plywood. *Holzforschung* **72**, 1–8.